

GOVERNMENT OF KARNATAKA

DEPARTMENT OF HEALTH & FAMILY WELFARE

COVID-19

MEDIA BULLETIN

DATE: 05-06-2023

The first case of Corona Virus infection, which has caused a pandemic resulting in catastrophic health implications and human miseries throughout the globe, was detected in state on 08.03.2020. It was a case of international traveler returning to Bengaluru Urban.

A robust surveillance system with elaborate contingency plan is in place for limiting the spread of the disease.

In the fight against COVID-19 pandemic an effective intervention in the form of COVID vaccination has been implemented in Karnataka since January 16th 2021 as per Government of India operational guidelines.

The state is addressing the ongoing challenge of COVID 19 through the 5 pillars of Management i.e., "Test-Track-Treat-Vaccinate and Adherence to COVID Appropriate Behaviour".

1	Today's Discharges	27
2	Total Discharges	4048004
3	Today's Tests Conducted	1111
4	Total Tests Conducted	70931666
5	Today's Positives	4
6	Total Active Cases	78
7	Deaths Reported Today	0
8	Total Covid Deaths	40314
9	Total Positive Cases	4088438
10	Positivity Rate for the day	0.36%
11	Weekly Total Positivity Rate [#]	0.30%
12	Case Fatality Rate (CFR) for the day	0.00
13	Weekly Case Fatality Rate#	0.79%

From 30-05-2023 to 05-06-2023

		CUMULATIVE						
SI.	Intl Airport	No of Intl	No of	Passenger	Result	Positive	Positive	Positive
No	•	flights	passengers	tested	Recived	Reports	(June -2023)	since 2020
1	Bengaluru	34	7710	151	136	0	3	3677
2	Managaluru	5	736	17	0	0	0	678

	Particulars	Cumulative
Α	Total Passengers screened at Air ports	2979704
В	Total Passengers tested at Airports	88390









COVID-19 Vaccination coverage report as on 05.06.2023 (3:30 PM) Source: CoWIN Portal district wise report								
	Day 870 (till 3:30 PM)	Cumulative (16.01.2021 to 05.06.2023)						
Achievement of HCW 1st dose	0	766654						
Achievement of HCW 2nd dose	0	767122						
Achievement of HCW Precaution Dose	0	545261						
Achievement of FLW 1st dose	0	946409						
Achievement of FLW 2nd dose	0	949625						
Achievement of FLW Precaution Dose	0	610748						
Achievement of 12-14 years 1st dose	0	2325349						
Achievement of 12-14 years 2nd dose	0	2150921						
Achievement of 15-17 years 1st dose	0	2816440						
Achievement of 15-17 years 2nd dose	0	2719858						
Achievement of 18-44 years 1st dose	2	29396825						
Achievement of 18-44 years 2nd dose	0	29576441						
Achievement of 44-59yrs 1st dose	0	11601261						
Achievement of 44-59yrs 2nd dose	0	11776647						
Achievement of above 60 years 1st dose	0	7321571						
Achievement of above 60 years 2nd dose	0	7450864						
Achievement of 18+ years Precaution Dose	1	6716723						
Achievement of 60+ years Precaution Dose	0	3711336						
Achievement of > 45 years 1st dose	0	18922832						
Achievement of > 45 years 2nd dose	0	19227511						
Total 1st dose administered	2	55174509						
Total 2nd dose administered	0	55391478						
Total Precaution Doses administered	1	11584068						
Total Achievement	3	122150055						
Severe AEFIs	0	2						
Serious AEFIs	0	23						

LABORATORY DATA

Test done details -04-06-2023								
Date	Rapid Antigen Detection Test	RT PCR & Other methods	Total Test					
Today	361	750	1111					
Cumulative Total (For 2023 till today)	501196	699922	1201118					
Cumulative Total (For 2022)	3165442	9977684	13143126					
Cumulative Total (For year 2021)	6954678	35436679	42391357					
Cumulative Total (for year 2020)	3726803	10469262	14196065					
Cumulative Total (Tilldate)	14348119	56583547	70931666					

	Genome Sequencing COVID -19 Variants identified till date.										
SI. No.	VoC/VoI	March 2021- Dec- 2021		Jan-2022- Dec-2022		Jan-Apr-2023		May-23		Grand Total	
		VOC reported	% contribution	VOC reported	% contribution	VOC reported	% contribution	VOC reported	% contribution	VOC reported	% contribution
1	Alpha	156	3.50%		-	-		-		156	0.77%
2	Beta	8	0.20%		-	-		-		8	0.03%
3	Delta & its Sublineages	4027	90.70%	599	4.02%					4626	22.92%
4	Others (ETA/kappa/ pango)	184	4.10%	961	6.45%	147	20.60%	5	3.42%	1297	6.42%
5	Omicron of Which	66	1.50%	13319	89.50%	564	79.32%	141	96.57%	14090	69.83%
5a	BA 1.1.529	62	93.90.%	1809	13.58%	2	0.35%			1873	13.29%
5b	BA1	4	6.10%	132	0.99%	0	0.00%			136	0.96%
5с	BA2	-		9904	74.53%	16	2.83%			9922	70.48%
5d	BA3	-	-	19	0.14%	2	0.35%	2	1.41%	21	0.14%
5e	BA4	-	-	102	0.76%	0	0.00%			102	0.72%
5F	BA5		-	1132	8.49%		0.00%			1132	8.03%
	(i) XBB			221	1.65%	544	96.45%	139	98.58%	904	6.41%
	Total	4441		14879		711		146		20177	

^{*}Data received from SSU.









Programmatic Updates

Mental Health Counselling Data (held on 04.06.2023)

No of patients counselled	Cumulative No of patients counselled
0	2808460

1	Karnataka has operationalised State Control Room & District Control Room for real time monitoring, address
	COWIN portal issues, AEFI queries and media scanning.
02	"Corona Watch" Mobile AP-P- can be downloaded from https://covid19.karnataka.gov. in In this app you can see
	the spots visited by Positive Patients up to 14 days Prior to testing Positive. Also, it shows the nearest First
	Respondent Hospitals and Helpline numbers.
03	During the COVID-19 lockdown period, for assisting public on fever, cold, cough & respiratory Problems
	a unique helpline Number 14410 called "Apthamitra" has been started by Government of Karnataka. 210 lines
	have been reserved for receiving calls of COVID-19.
04	To know the Result of the Covid test using SRF ID, please followthe link-
	https://www.covidwar.karnataka.gov.in/service1

Appeal to Public: Any individual who has been in personal contact with COVID-19 infected person must remain in Home Isolation irrespective of having any symptoms or not. Also, should self-notify if symptomatic to nearest Government Hospital or free call "Aptamitra" Helpline 14410. Follow COVID appropriate behavior such as maintain personal hygiene, wear mask covering both nose and mouth, use tissue paper/handkerchief while coughing or sneezing, frequently wash hands with soap and water or use hand sanitizer, maintain social distance and avoid attending mass social gatherings etc.,

All the Guidelines and Advisories are available at State Health and Family Welfare Department Website:

https://karunadu.karnataka.gov.in/hfw/kannada/Pages/covid-19.aspx

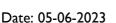
Govt. of Karnataka Official COVID-19 Information Website:

http://covid19.karnataka.gov.in

Date: 05-06-2023

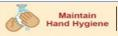
COVID-19 Vaccination Program Information:

District wise COVID-19 vaccination coverage Cumulative till 05.06.2023, 3:30 PM (Source: District wise coverage in CoWIN Portal) Achievement of 12-14 Achievement of 15-17 Total Achievement Achievement Health Care Worker Achievement Front Line Worker District Achievement of 45+ years of 18+ years of 60+ years 1st Dose SI.No. 1st Dose 2nd Dose 1st Dose 2nd Dose 2nd Dose 1st Dose 2nd Dose 1st Dose 2nd Dose 1st Dose 2nd Dose 1st Dose 2nd Dose **BBMP** 382052 373683 Belagavi Mysore Bellary Tumkur Kalaburgi Viiavapura Dharwad Hassan Bagalkot Mandya Raichur Bangalore Urban Chitradurga Shimoga Bidar Davanagere Kolar Haveri Koppal Uttar Kannada Udupi Chikkaballapur Yadgir Bangalore Rural Ramanagara Chikamagalur Gadad Chamarajanaga Kodagu Total 2325349 2150921







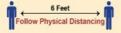




	Districtwise Abstract of COVID-19								
SI. No	District Name	Today's Positives	Total Positives	Today's Discharges	Total Discharges	Total Active Cases	Today's Reported Covid Deaths	Total Covid Deaths	Death due to Non-Covid reasons
1	Bagalakote	0	41322	2	40953	0	0	369	0
2	Ballari	0	117806	0	116011	0	0	1793	2
3	Belagavi	0	101946	1	100938	0	0	1006	2
4	Bengaluru Rural	0	80822	0	79907	1	0	914	0
5	Bengaluru urban	3	1886765	11	1869731	33	0	17000	1
6	Bidar	0	30117	0	29693	0	0	420	4
7	Chamarajanagara	0	44473	0	43934	0	0	528	11
8	Chikkaballapura	0	56262	0	55799	0	0	462	1
9	Chikkamagaluru	0	58293	0	57886	0	0	407	0
10	Chitradurga	0	46718	0	46476	0	0	242	0
11	Dakshina Kannada	0	137325	0	135459	1	0	1855	10
12	Davanagere	0	58510	0	57881	0	0	629	0
13	Dharwada	0	86536	0	85115	0	0	1414	7
14	Gadag	0	30727	0	30388	0	0	339	0
15	Hassana	0	146020	0	144709	0	0	1309	2
16	Haveri	0	27304	0	26628	0	0	676	0
17	Kalaburagi	1	78022	1	77124	2	0	896	0
18	Kodagu	0	50938	0	50579	4	0	354	1
19	Kolara	0	64392	2	63725	0	0	667	0
20	Koppala	0	41621	0	41076	0	0	545	0
21	Mandya	0	102533	0	101818	3	0	712	0
22	Mysuru	0	234531	1	231942	13	0	2576	0
23	Raichuru	0	46493	0	46121	2	0	370	0
24	Ramanagara	0	31352	0	31003	0	0	349	0
25	Shivamogga	0	86282	9	85112	19	0	1150	1
26	Tumakuru	0	160992	0	159767	0	0	1225	0
27	Udupi	0	96512	0	95962	0	0	550	0
28	Uttara Kannada	0	72326	0	71506	0	0	820	0
26	Vijayanagar	0	149	0	149	0	0	0	0
30	Vijayapura	0	41285	0	40762	0	0	523	0
31	Yadagiri	0	30028	0	29817	0	0	211	0
32	Others*	0	36	0	33	0	0	3	0
	Total	4	4088438	27	4048004	78	0	40314	42

Date: 05-06-2023









Annexure - I

Today's Discharges							
Sl.No	District Name	Total	Patient Number*				
1	Bagalakote	2	4145090 4145092				
2	Ballari	0	0				
3	Belagavi	1	4145100				
4	Bengaluru Rural	0	0				
5	Bengaluru Urban	11	4145074 4145079 4145083 4145084 4145086 4145088 4145098 4145102 4145108 4145123 4145089				
6	Bidar	0	0				
7	Chamarajanagara	0	0				
8	Chikkaballapura	0	0				
9	Chikkamagaluru	0	0				
10	Chitradurga	0	0				
11	DakshinaKannada	0	0				
12	Davanagere	0	0				
13	Dharwada	0	0				
14	Gadag	0	0				
15	Hassana	0	0				
16	Haveri	0	0				
17	Kalaburagi	1	4145117				
18	Kodagu	0	0				
19	Kolara	2	4145101 4145103				
20	Koppala	0	0				
21	Mandya	0	0				
22	Mysuru	1	4145077				
23	Raichuru	0	0				
24	Ramanagara	0	0				
25	Shivamogga	9	4145080 4145081 4145104 4145105 4145106 4145107 4145109 4145112 4145114				
26	Tumakuru	0	0				
27	Udupi	0	0				
28	Uttara Kannada	0	0				
29	Vijayanagar	0	0				
30	Vijayapura	0	0				
31	Yadagiri	0	0				
	Total	27					

^{*} Patient numbers are State P Code

Annexure – 2

Date: 05-06-2023

No COVID-19 Death reported today.





